



High-mobility organic mixed conductors with a low synthetic complexity index via direct arylation polymerization

Downloaded from: <https://research.chalmers.se>, 2025-12-05 00:12 UTC

Citation for the original published paper (version of record):

Kimpel, J., Kim, Y., Asatryan, J. et al (2024). High-mobility organic mixed conductors with a low synthetic complexity index via direct arylation polymerization. *Chemical Science*, 15(20): 7679-7688.
<http://dx.doi.org/10.1039/d4sc01430h>

N.B. When citing this work, cite the original published paper.

Cite this: *Chem. Sci.*, 2024, 15, 7679

All publication charges for this article have been paid for by the Royal Society of Chemistry

High-mobility organic mixed conductors with a low synthetic complexity index *via* direct arylation polymerization†

Joost Kimpel,^a Youngseok Kim,^a Jesika Asatryan,^b Jaime Martín,^b Renee Kroon^{cd} and Christian Müller^{*,a}

Through direct arylation polymerization, a series of mixed ion-electron conducting polymers with a low synthetic complexity index is synthesized. A thieno[3,2-*b*]thiophene monomer with oligoether side chains is used in direct arylation polymerization together with a wide range of aryl bromides with varying electronic character from electron-donating thiophene to electron-accepting benzothiadiazole. The obtained polymers are less synthetically complex than other mixed ion-electron conducting polymers due to higher yield, fewer synthetic steps and less toxic reagents. Organic electrochemical transistors (OECTs) based on a newly synthesized copolymer comprising thieno[3,2-*b*]thiophene with oligoether side chains and bithiophene exhibit excellent device performance. A high charge-carrier mobility of up to $\mu = 1.8 \text{ cm}^2 \text{ V}^{-1} \text{ s}^{-1}$ was observed, obtained by dividing the figure of merit [μC^*] from OECT measurements by the volumetric capacitance C^* from electrochemical impedance spectroscopy, which reached a value of more than 215 F cm^{-3} .

Received 29th February 2024

Accepted 18th April 2024

DOI: 10.1039/d4sc01430h

rsc.li/chemical-science

Introduction

Organic mixed ionic-electronic conductors (OMIECs) are a class of semiconducting materials that are widely used in the field of bioelectronics¹⁻⁴ as well as for energy harvesting⁵⁻⁷ and storage.^{8,9} OMIECs can transport both ions and electrons and the charge-carrier density can be modulated through the application of an electrochemical potential, for instance when used as the channel material of organic electrochemical transistors (OECTs), the basic building blocks of more advanced electrochemical circuitry.^{10,11} However, many high-performance

materials and devices require cumbersome synthetic protocols and fabrication methods, and hence significant improvements are needed to realize a truly sustainable technology.¹²

Some of the most promising types of OMIECs are conjugated polymers with oligoether side chains. The conjugated backbone can conduct electronic charge while the oligoether side chains result in a high ionic mobility and facilitate the ingress of counterions from the electrolyte.^{13,14} As a result, many conjugated polymers with oligoether side chains feature both a high charge-carrier mobility μ as well as a high volumetric capacitance C^* (see Fig. 1), two parameters that are often used to compare OMIECs.¹⁵ Among p-type materials, thieno[3,2-*b*]thiophene-based copolymers can exhibit outstanding electrochemical performance, *e.g.* a [μC^*] value as large as 10^2 to $10^3 \text{ F cm}^{-1} \text{ V}^{-1} \text{ s}^{-1}$,¹⁶ which in a few cases exceeds that of poly(3,4-ethylenedioxythiophene):poly(styrene sulfonate) (PEDOT:PSS, see Fig. 1).^{17,18}

Thieno[3,2-*b*]thiophene-based copolymers, and more generally many state-of-the-art OMIEC materials, are synthesized *via* cross coupling polycondensation reactions between aryl halides and other reactive monomers. The most widely used cross coupling polycondensation reactions such as Stille coupling (organotin), Suzuki coupling (organoboron) and Kumada coupling (organomagnesium) share a common drawback: one of the monomers must be functionalized to include the reactive group that facilitates the polymerization. Besides adding a synthetic step, the functionalization makes precursors toxic (Stille), atom inefficient (Suzuki), or pyrophoric and difficult to handle (Kumada). As a result, OMIECs made by these

^aDepartment of Chemistry and Chemical Engineering, Chalmers University of Technology, 412 96 Göteborg, Sweden. E-mail: kimpel@chalmers.se; christian.muller@chalmers.se

^bUniversidade da Coruña, Campus Industrial de Ferrol, CITENI, Esteiro, 15403, Ferrol, Spain

^cLaboratory of Organic Electronics, Department of Science and Technology, Linköping University, Norrköping, Sweden

^dWallenberg Initiative Materials Science for Sustainability, Department of Science and Technology, Linköping University, Norrköping, Sweden

† Electronic supplementary information (ESI) available: Description of synthetic procedures and experimental details; derivation and calculation of molecular weight determination of polymers by high temperature NMR; definition, derivation, and synthetic routes considered for the synthetic complexity index (SCI) calculations; single crystal X-ray structure, NMR spectra, size-exclusion chromatograms, TGA thermograms, DSC thermograms, UV-vis spectra, CV curves, GIWAXS patterns, EIS spectra, OECT output characteristics, OECT cycling stability curves, and computational results. CCDC 2336289. For ESI and crystallographic data in CIF or other electronic format see DOI: <https://doi.org/10.1039/d4sc01430h>

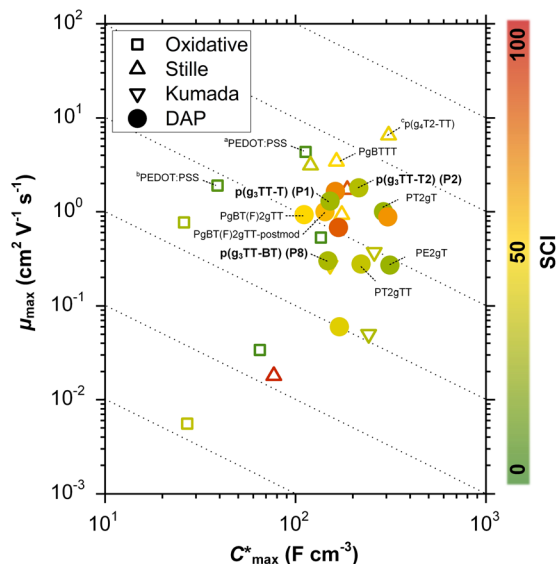


Fig. 1 Ashby plot of maximum volumetric capacitance C^*_{\max} and maximum charge-carrier mobility μ_{\max} of previously reported p-type polymers,^{15–18,35–37,39–56} and selected polymers synthesized in this work (bold) by oxidative polymerization (squares), Stille coupling (upward triangles), Kumada coupling (downward triangles) or DAP (circles), with the synthetic complexity index (SCI) of each synthesis indicated by a red-green scale. ^aPoly(3,4-ethylenedioxythiophene):poly(styrene sulfonate) (PEDOT:PSS) post-treated with sulfuric acid,¹⁷ ^bPEDOT:PSS post-treated with ethylene glycol,¹⁵ ^cp(g₄T2-TT) (see Fig. S1† for chemical structure) fractionated by size-exclusion chromatography (highest molecular weight fraction, catalyst removed).¹⁶ See Fig. S2† for the Ashby plot of SCI vs. $[\mu C^*]_{\max}$.

techniques feature a relatively high synthetic complexity index (SCI). The SCI is a factor that assesses the accessibility of a compound by considering a variety of parameters including the number of synthetic steps, the yield, the number of work-up operations and the hazards involved, and should therefore be kept low.¹⁹ The SCI is a value relative to the highest SCI in the set of compounds that is compared.

An alternative synthesis route is direct arylation polymerization (DAP), a polycondensation method that uses a palladium catalyst and various additives to couple unfunctionalized aromatics and aryl halides yielding conjugated polymers.^{20–22} Avoidance of functionalization leads to a better atom economy as well as less toxic reactive species and side products. This all results in a lower SCI.

Despite the clear advantages of DAP, the resulting materials often underperform compared to other conventional routes. Compared to Stille-made polymers, direct arylation polymers often have a lower molecular weight²³ and a greater prevalence of defects.²⁴ Homocoupling defects are defined by subsequent monomers in the chain repeating themselves. This is caused by aryl nucleophiles (Ar–H) and aryl electrophiles (Ar–Br) in DAP being much closer in reactivity. Accordingly, the C–H bond must be sufficiently active to undergo reaction and prevent homocoupling of the dibrominated monomer – a side reaction also seen in Stille and Suzuki coupling despite highly orthogonal reactivity of the monomers in those polymerization

reactions.^{25,26} Generally, homocoupling defects somewhat limit the synthesis of high molecular-weight polymers as per Carothers' equation. Branching defects, *i.e.* β -defects, are more detrimental to the device properties of the final material and are an explicit class of defects that can arise when DAP is used. Branching occurs when an unintended aryl C–H is activated on the monomer. Activation of β -protons can cause cross-conjugation in the polymer as well as poor π -stacking due to crowding of polymer chains. For instance, an increased branching content in a diketopyrrolopyrrole (DPP) based copolymer led to a significant decrease in photovoltaic device efficiency due to poor π -stacking.²⁷ Instead, naphthalenediimide (NDI) based copolymers made with controlled defect-free DAP to minimize branching defects showed more reproducible results in field effect transistors.^{28,29} In some cases, β -defects led to crosslinking and thus less soluble polymers.³⁰

One strategy to avoid coupling defects is through judicious monomer design. Homocoupling can be mostly circumvented by using aromatic units with low C–H bond dissociation energies. This can be achieved by making the aromatic unit electron-poor, in the case of 1,2,4,5-tetrafluorobenzene, or electron rich, in the case of 3,4-ethylenedioxythiophene (EDOT).^{31,32} Occurrence of β -defects can be completely ruled out by substituting all aryl protons except the desired reaction sites. This design principle has been employed in case of direct arylation between EDOT and 2,7-dibromo-9,9-dioctylfluorene, as well as direct arylation between EDOT and dibromo-EDOT analogues, yielding polymers without any branching defects.^{33,34} The possibility of defect formation shrinks the pool of monomers for use in DAP. Even so, with all these design principles in mind, a highly active monomer, which circumvents homocoupling and branching, can lead to successful DAP and high-performance polymers.

Since some of the best performing OMIEC materials comprise thieno[3,2-*b*]thiophene units,¹⁶ 3,6-bis(triethylene glycol monomethyl ether)thieno[3,2-*b*]thiophene (g₃TT), which only features two active C–H bonds, is an attractive monomer for DAP. The oligoether chains block positions that could have led to β -defects. Ding *et al.* have polymerized g₃TT in combination with a fluorinated bis(thiophenyl)benzothiadiazole to obtain the polymer PgBT(F)2gTT (see Fig. S1† for chemical structure), albeit only achieving a low number-average molecular weight of $M_n \approx 4 \text{ kg mol}^{-1}$ and a relatively low figure-of-merit of $[\mu C^*] = 103 \text{ F cm}^{-1} \text{ V}^{-1} \text{ s}^{-1}$, which has recently been improved to $145 \text{ F cm}^{-1} \text{ V}^{-1} \text{ s}^{-1}$ through post-polymerization modification (see Fig. 1 and S1†).^{35,36} In another recent study g₃TT was paired with thiophene, resulting in a $M_n \approx 11 \text{ kg mol}^{-1}$ and a low figure-of-merit of $[\mu C^*] = 61 \text{ F cm}^{-1} \text{ V}^{-1} \text{ s}^{-1}$.³⁷ In case of a polythiophene with oligoether side chains, prepared by Stille coupling, intermediate values of $M_n \approx 20 \text{ kg mol}^{-1}$ yield an optimal OECT performance and thus it can be anticipated that higher $[\mu C^*]$ values can be achieved if g₃TT is paired with other comonomers that enable a higher degree of polymerization.³⁸

In this work, the versatility of g₃TT monomers for DAP is explored. We demonstrate that g₃TT can be combined with a wide range of common conjugated comonomers, including

electron-rich, electron-deficient, and neutral comonomers such as thiophene (T), benzothiadiazole (BT), and fluorene (F), respectively. Gratifyingly, the makeup of g_3 TT-copolymers allows for absolute molecular weight determination through high-temperature NMR. The most promising copolymer, $p(g_3$ TT-T2), gave rise to a state-of-the-art OECT performance with $[\mu C^*] = 370 \text{ F cm}^{-1} \text{ V}^{-1} \text{ s}^{-1}$. Importantly, the here described polymers are associated with a lower SCI than other OMIEC materials made by DAP or Stille coupling, which can be attributed to fewer synthetic steps and less toxic reagents (see Fig. 1; see Table S1, Fig. S1† for considered chemical structures, Fig. S2† for SCI vs. $[\mu C^*]_{\text{max}}$, and Fig. S3–S28† for SCI calculations).

Results and discussion

Synthesis

3,6-Bis(triethylene glycol monomethyl ether)thieno[3,2-*b*]thiophene (g_3 TT) was synthesized by Ullmann-type coupling of triethylene glycol monomethyl ether to 3,6-dibromothiophene (see Fig. 2). To circumvent the use of harmful solvents and to improve the yield, we attempted the reaction using triethylene glycol monomethyl ether as the reaction medium, *i.e.* the compound acted as both the solvent and reagent. Coupling of the glycol chain to the aromatic unit was achieved by using copper(I)-catalyzed nucleophilic aromatic substitution. Commonly, the oligoether chain is deprotonated using a strong base, *e.g.* potassium *tert*-butoxide (KOtBu), to make it more nucleophilic. We explored the use of sodium hydroxide and cesium hydroxide monohydrate instead of highly reactive and highly hygroscopic KOtBu. Ullmann couplings also

benefit from the inclusion of amine ligands to stabilize the copper(I) species. Hence, alongside the solvent and base change we investigated a variety of amine additives (see Fig. S29, Table S3 and ESI Section S2.3† for synthetic details).^{57,58} Ultimately, the use of KOtBu as a base and glycol as the reaction medium significantly increased the final yield of g_3 TT to around 50%, more closely resembling the efficiency of Ullmann coupling for thiophene.⁴⁶ Any changes to this protocol were either detrimental (addition of amine ligand and change of base) or did not improve this initial method (increasing the amount of KOtBu). After a full work-up including extraction, flash column chromatography and recrystallization, g_3 TT was obtained. The final g_3 TT product formed crystals –indicative of the high purity of the compound– and its structure was confirmed with NMR techniques and single crystal X-ray diffraction (see Fig. S30–S35†).

DAP of g_3 TT and a variety of common brominated comonomers was performed. The chosen comonomers ranged from units that generally result in p-type polymers (thiophene (T), bithiophene (T2), and thieno[3,2-*b*]thiophene (TT)), to units that generally result in ambipolar polymers (fluorene (F), diketopyrrolopyrrole (DPP), indacenodithiophene (IDT), and bis-thiophenylbenzodithiophenedione (BBDD)), as well as units that generally result in n-type polymers (benzothiadiazole (BT), benzodithiophenedione (BDD), and naphthalenediimide (NDI)), yielding polymers **P1–P10** which featured a wide range of colors (see Fig. 2 and ESI Section S2.4† for synthetic details). Final polymers were obtained by precipitating the reaction mixtures into hexane, treating the crude with a palladium scavenging agent, and subsequently purifying the reprecipitated solids by Soxhlet extraction (Table 1).

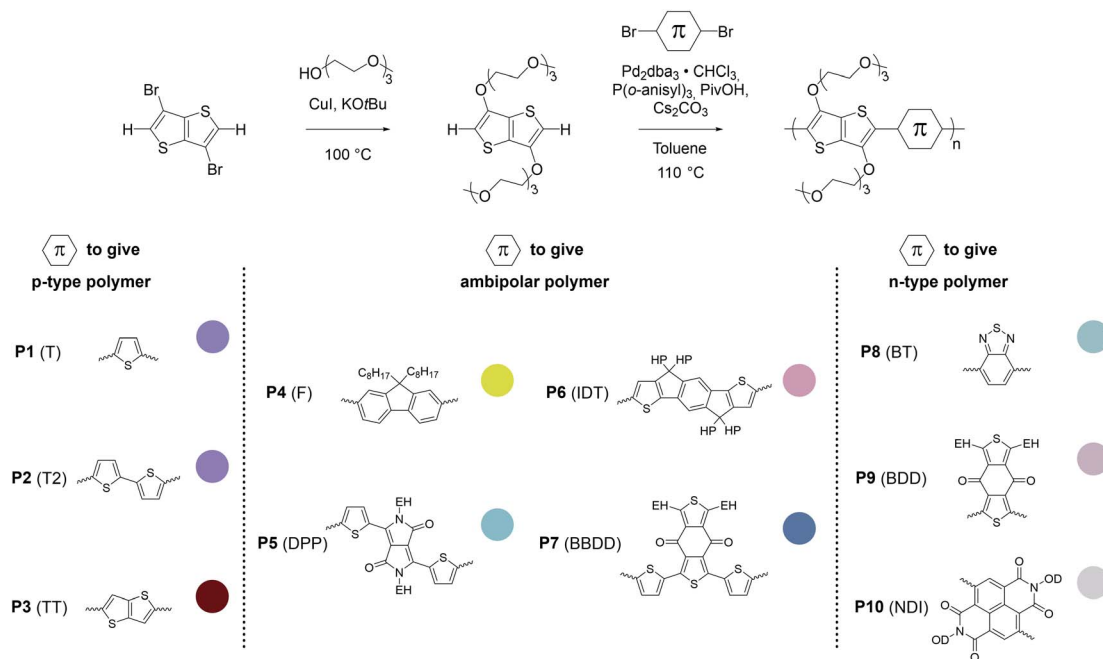


Fig. 2 Synthesis of g_3 TT and direct arylation polymerization (DAP) of g_3 TT with comonomers that tend to give polymers with p-type, ambipolar or n-type character. The insets show colors extracted from photographs of thin films of the polymers **P1–P10**. EH = 2-ethylhexyl, HP = 4-hexylphenyl, OD = 2-octyldodecyl.

Table 1 Summary of polymer synthesis

Polymer	Total yield ^a (%)	Yield ^b (%)	$M_{n,SEC}$ ^c (kg mol ⁻¹)	D^c	$M_{n,NMR}$ ^d (kg mol ⁻¹)
P1 (T)	87	48	14	6.4	14 ± 0.4
P2 (T2)	93	28	29	2.2	39 ± 6
P3 (TT)	77	38	5	>10	3 ± 0.1
P4 (F)	97	31	34	1.7	49 ± 6
P5 (DPP)	73	17	Oligomeric ^f	n.a. ^f	Oligomeric ^f
P6 (IDT)	96	27	9	1.4	29 ± 3
P7 (BBDD)	84	50	15	6.3	16 ± 2
P8 (BT)	84	43	n.a. ^e	n.a. ^e	13 ± 0.2
P9 (BDD)	82	67	90	1.3	21 ± 1
P10 (NDI)	98	94	oligomeric ^f	n.a. ^f	Oligomeric ^f

^a Yield of polymer before Soxhlet extraction relative to the loading of monomers and theoretical yield. ^b Yield of highest molecular weight fraction from Soxhlet extraction (for **P1–P3** and **P8**, an average yield from multiple syntheses is given, see Table S5), relative to the loading of monomers and theoretical yield. ^c From the materials post-Soxhlet, measured by SEC at 70 °C against poly(methyl methacrylate) (PMMA) standards using dimethylformamide (DMF) with 0.1 wt% LiBr as the eluent. ^d From the materials post-Soxhlet, determined by end group analysis of NMR spectra recorded at 120 °C in C₂D₂Cl₄ using a Bruker Avance NEO 600 spectrometer. Error determined by adding signal-to-noise of main chain and end-group in quadrature (Section S3.2). ^e Polymer did not dissolve in DMF with 0.1 wt% LiBr. ^f Polymers elute later than PMMA calibration suggesting oligomers, confirmed by room temperature NMR using a Bruker Avance NEO 600 spectrometer.

By size-exclusion chromatography (SEC), we determined the number-average molecular weight $M_{n,SEC}$ with a Polargel column using dimethylformamide (DMF) with 0.1 wt% LiBr as the eluent (see Fig. S36†). The polar column was necessary due to the high polarity of the oligoether side chains. A range of polymer molecular weights was obtained using DAP under the aforementioned conditions; oligomers for **P5** (DPP) and **P10** (NDI), $M_{n,SEC} < 10$ kg mol⁻¹ for **P3** (TT) and **P6** (IDT), and $M_{n,SEC} > 10$ kg mol⁻¹ for the other polymers reaching up to 91 kg mol⁻¹ for **P9** (BDD). Aggregation peaks in chromatograms of **P2** (T2), **P3** (TT), and **P7** (BBDD) suggest that the polymers are only partially soluble. In those cases, only the molecular weight of the soluble fraction could be calculated. We suspect that **P9** also aggregates, though its aggregates passed through the filter, which would result in an overestimate of the molecular weight and thus a high $M_{n,SEC}$. In case of **P8** (BT) the chromatogram could not be recorded due to the insolubility of the polymer in DMF with 0.1 wt% LiBr. Note that the reported chromatograms were recorded with relative calibration using PMMA as a standard and thus the here quoted values must not be taken as absolute.

In some specific cases, end groups of polymers can confidently be assigned by high-temperature NMR.^{59,60} Then, by comparing the end-group signal with the main-chain signal, the absolute number-average molecular weight can be determined by NMR, $M_{n,NMR}$. High-temperature NMR spectra were recorded by dissolving the polymers in tetrachloroethane-d₂ at 120 °C using a 600 MHz spectrometer (see Fig. S37–S44†). All polymers display two unique signals indicative of g₃TT end groups, i.e. a peak assigned to the aromatic C–H (ca. 6.40 ppm, purple in Fig. 3) and a peak assigned to CH₂ from the glycol chains closest to the thieno[3,2-*b*]thiophene unit (ca. 4.30 ppm, blue in Fig. 3). The aromatic C–H is a clear end-group signal owing to g₃TT only possessing two aromatic C–H, which are consumed during the cross-coupling reaction. The oligoether signal is assigned to the end group since the ratio between the integrals of the aromatic C–H and the oligoether CH₂ end group signal lies between 1 :

1.99 and 1 : 2.15 (around 1 : 2) for all polymers. For **P7–P9**, the other oligoether CH₂ peak from the end group is also visible (ca. 4.55 ppm in Fig. S42–S44,† turquoise in Fig. 3). In all other cases, this end-group peak has merged with the oligoether CH₂

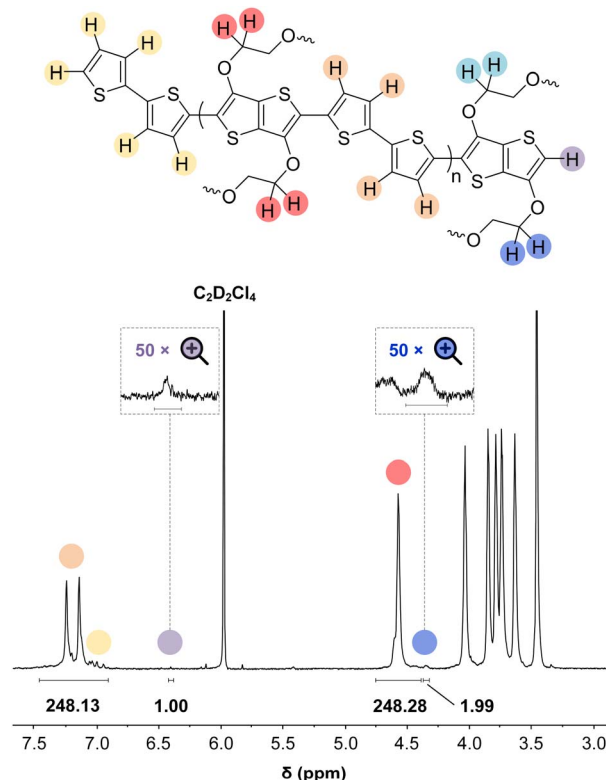


Fig. 3 NMR spectrum of p(g₃TT-T2) (**P2** (T2)) recorded in tetrachloroethane-d₂ at 120 °C, allowing end-group analysis by comparing the end-group oligoether CH₂ (blue) and the main chain oligoether CH₂ (red). The signals at circa 6.40 ppm and circa 4.30 are assigned to the aromatic C–H of g₃TT (purple) and the end-group oligoether CH₂ (blue), respectively, because the ratio of the integrated areas is 1 : 2.



peak assigned to the polymer repeat unit. By comparing the CH₂ oligoether end-group signals (*ca.* 4.30 ppm, blue in Fig. 3) to the CH₂ oligoether main-chain signal (*ca.* 4.60–4.70 ppm, red in Fig. 3), $M_{n,NMR}$ can be assigned. The end group glycol signal is more shielded than the main-chain glycol signal, also observed for the alkyl chain end group and main chain comparison in case of extensively studied poly(3-hexylthiophene) (P3HT).^{59,61} MALDI-ToF of **P2** confirmed debromination of bithiophene end groups (Fig. S45†). All bromines were ultimately replaced with a hydrogen, commonly observed in case of direct arylation polymerization.⁶² Since the synthesis of all polymers is comparable, we argue that none of the polymers **P1–4** and **P6–P9** possess any residual bromine end groups. Assuming a statistical mixture of end groups of the two monomers, this allowed for the determination of $M_{n,NMR}$ according to:

$$M_{n,NMR} = \frac{MW_{repeat}}{2} \left(\frac{\int I_{chain} d\delta}{\int I_{end} d\delta} + 1 \right) + MW_{H_2} \quad (1)$$

where $\int I_{end} d\delta$ is the integral of the peak assigned to the oligoether CH₂ of the end-group side chain that is oriented to the end of the polymer chain (*ca.* 4.30 ppm), $\int I_{chain} d\delta$ is the integral of the main-chain oligoether CH₂ signal assigned to the g₃TT repeat unit (*ca.* 4.60–4.70 ppm), MW_{repeat} is the molecular weight of the repeat unit, and MW_{H_2} is the molecular weight of the hydrogens at the ends of the polymer chain (see ESI Section S3.1† for derivation of eqn (1)).

By comparing the aromatic proton signals of the comonomer (>7.00 ppm) and the methylene proton signal of the glycol chain closest to the aromatic system of g₃TT in the main chain (Ar–O–CH₂–, 4.25–4.70 ppm), the relative incorporation of comonomer and g₃TT could be determined. The well-matching integrals of the peaks suggest that the comonomers and g₃TT are incorporated by the same amount. A maximum deviation of 3% in repeat unit integral is observed, favoring additional g₃TT incorporation compared to the comonomer. From this, we expect that the homocoupling amount is minimal.

No clear trend in molecular weight could be linked to the electronic character of the comonomers. The lower molecular weights can be explained in some cases: (i) **P3** (TT) is highly planar and one-dimensional causing strong aggregation, which possibly causes precipitation during the polymerization, as observed by blockage in the pipette upon dilution with chloroform, (ii) for **P5** (DPP) the brominated DPP comonomer may suffer from activated protons leading to β -defects, as observed in an experimental and computational study on DPP reactivity by Bura *et al.*,⁶³ which would then cause a monomer imbalance (excess of C–H), and (iii) **P10** (NDI) can be expected to experience strong transannular strain between the oligoether side chain from g₃TT and the aromatic proton or the carbonyl on NDI.

The SCI of the newly synthesized polymers was compared against values for previously reported polymers (see Fig. 1 and ESI Section S1† for SCI calculations).¹⁹ A lower SCI value indicates a more benign and scalable synthesis. For the polymers in this work, the average yield was used for the SCI calculation in case the material was synthesized multiple times. When considering polymers made by polycondensation, the polymers

synthesized in this work feature lower SCI values of 29 to 32 compared to previously reported g₃TT based polymers made by DAP with a SCI = 35–57 (see Table S1†),^{35–37} thiophene-based polymers with oligoether side chains made by Stille coupling with a SCI = 36 to 93 (see Table S1†),^{41,46,64} and even lower than commercially available poly[2,5-bis(3-tetradecylthiophen-2-yl)thieno[3,2-*b*]thiophene] (PBTTT) with a SCI = 36, also made by Stille coupling (see Table S1†).⁴⁹ The only material with a similar SCI of 26 is a recently reported polythiophene comprising 3,4-bis(oligoether thiophene) made by DAP.³⁷ Generally, higher yield, fewer synthetic steps and fewer hazardous starting materials are the main reasons for the here described low SCI. This is illustrated by calculating the SCI that would be obtained if PgBT(F) 2gTT, PgBT(F) 2gTT-postmod and PT2gTT (see Fig. 1 and ESI S4 and S8†) were instead prepared using g₃TT synthesized as described here. The SCI is then reduced by five points.

One concern associated with an SCI analysis is the variation in reaction yields and accordingly the error in the SCI. To this end, we calculated the error in SCI based on a comparison of repeated syntheses (Table S3†). The monomer synthesis to g₃TT was repeated a dozen times, and selected polymers were resynthesized several times (Tables S4 and S5†). Through this effort, a range of SCI errors was found between about 2 and 4. For instance, the SCI of **P2** (T2) of 32 ± 1.5 and the SCI of **P8** (BT) is 29 ± 3.8 . In other words, the repeated SCI values are only slightly affected by variations in yield.

In some cases, synthetic steps can be skipped since the intermediate is commercially available (Section S1.2†). By considering commercially available intermediates as a new starting point in the synthesis, a ‘commercially available’ SCI (SCI_{comm.avail.}) can be calculated. This is the case for seven syntheses in the SCI range 50–93, and PBTTT with an SCI of 37. On average, this decreases the SCI by 13 points, which supports the inclusion of SCI_{comm.avail.} in future SCI endeavors.

Thin-film nanostructure

UV-vis absorption spectra of thin films of all polymers **P1–P10** spin-coated from chloroform solutions feature strong absorption bands in the visible region (see Fig. 4a and S46; see Table S6† for optical bandgaps). Some polymers such as **P1** and **P2** feature vibronic peaks around 600 nm, which in case of PBTTT indicate the presence of ordered domains.^{65,66} Grazing-incidence wide-angle X-ray scattering (GIWAXS) was performed to examine the solid-state structure of polymer films spin-coated from chloroform solutions in more detail (see Fig. 4b and S47, Table S7†). Diffractograms of polymers **P2–P4**, **P6** and **P9** feature a broad amorphous halo at $q = 14.8$ to 15.0 nm^{−1} ($d = 0.42$ to 0.43 nm), while **P1**, **P7** and **P8** feature a π -stacking peak at $q_{010} = 16.7$ to 16.8 nm^{−1} ($d_{010} = 0.36$ to 0.38 nm), indicating the presence of ordered domains. The amorphous halo observed in case of several polymers (**P2–P4** and **P6**) also entails a shoulder at higher q values, which suggests that there is a minor degree of π -stacking also for these polymers. For polymers **P1**, **P2** and **P7–P9** diffractograms also feature lamellar stacking peaks at q_{100} of 2.87 to 3.55 nm^{−1} ($d_{100} = 1.8$ to 2.2 nm), respectively, confirming the presence of ordered



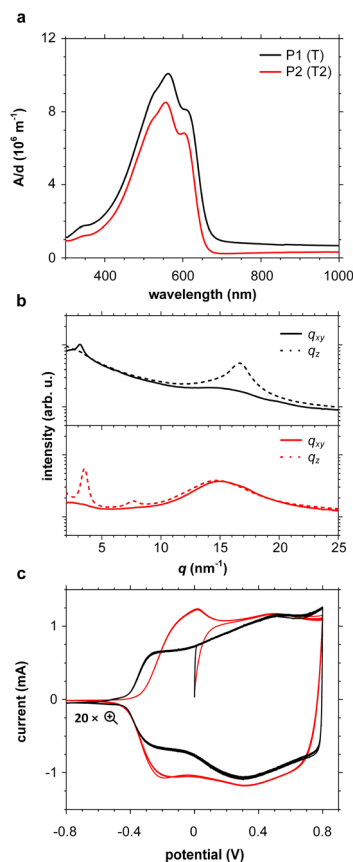


Fig. 4 (a) Thickness-normalized UV-vis absorption spectra (absorbance A divided by film thickness d), (b) GIWAXS in-plane diffractograms (q_{xy} ; solid lines) and out-of-plane (q_z ; dashed lines), and (c) cyclic voltammograms measured in 0.1 M NBu_4PF_6 in acetonitrile of thin films of polymers **P1** (black) and **P2** (red).

domains. A coherence length of lamellar stacking of up to 10.4 nm in case of **P2** (note that a second order diffraction at $q_{200} = 7.61 \text{ nm}^{-1}$ is also observed) suggests that ordered domains can reach a significant size. Nevertheless, differential scanning calorimetry (DSC) thermograms did not reveal any endothermic melting peaks (data not shown), suggesting that only a small fraction of the polymer films is composed of ordered domains. Degradation during the DSC measurements was ruled out by thermogravimetric analysis (TGA; see Fig. S48†).

Electrochemical properties

Cyclic voltammetry (CV) was used to determine the oxidation onset potentials E_{ox} of thin films of polymers **P1–P10** spin-coated from chloroform solutions, using in all cases an acetonitrile-based electrolyte (0.1 M NBu_4PF_6 in acetonitrile, AcN, see Fig. 4c and S47†), and for some polymers also an aqueous electrolyte (0.1 M NaCl in H_2O , see Fig. S49 and Table S6†). Polymers with small, simple comonomers, *i.e.* **P1** (T), **P2** (T2), **P3** (TT) and **P8** (BT), feature a low E_{ox} of 4.7 eV to 4.8 eV vs. ferrocene/ferrocenium (Fc/Fc^+) in AcN, which can be attributed to the electron-rich $g_3\text{TT}$ core. Interestingly, the electron-withdrawing character of BT does not seem to influence E_{ox} .

Larger comonomers exert a greater effect on E_{ox} , *e.g.* $E_{\text{ox}} = 5.6 \text{ eV}$ in case of **P4** (F), which is similar to values reported for polyfluorene,⁶⁷ and in case of **P9** (BDD) the electron-withdrawing ketones in BDD increase E_{ox} to 5.7 eV. Oxidation of polymers **P1–P5** and **P7–P9** was accompanied by a change in color to grey, and the appearance of the neat polymer was recovered upon subsequent reduction, in agreement with the reversibility of CV measurements (see Fig. S50†). Only the polymers **P1** (T), **P2** (T2), **P3** (TT) and **P8** (BT), which do not carry alkyl side chains on the comonomer, showed a notable response when carrying out CV with an aqueous electrolyte (see Fig. S51†). Note that all other polymers **P4–7**, **P9** and **10** possess a mixture of oligoether and alkyl side chains. We argue that the more polar nature of polymers **P1–3** and **P8** facilitates the uptake of ions from an aqueous electrolyte – the oligoether side chains of **P1–3** and **P8** constitute over 50% of the total mass, but less than 40% in case of the other polymers.

OECT device characterization

OECTs were prepared by spin-coating the active layer from chloroform solutions on pre-patterned substrates with source-drain metal electrodes. A 0.1 M NaCl aqueous electrolyte was used, and devices comprised a three-electrode configuration with an Ag/AgCl reference electrode and a Pt counter electrode (see Fig. 5a for device architecture). At first, output characteristics were obtained (see Fig. S52†) to determine the type of response (n/p-type) and device operation regime of **P1–P3** and **P8**, which are the only polymers that respond to an aqueous electrolyte (as per CV measurements) owing to the large oligoether side-chain fraction. Devices based on polymers **P1**, **P2** and **P8** showed enhancement mode p-type operation with a near zero source-drain current I_{DS} at a gate potential $V_{\text{GS}} = 0 \text{ V}$ and increased I_{DS} at negative V_{GS} . Noteworthy is that **P8** shows p-type behavior despite the n-type character of BT, which is attributed to the strong p-type character of $g_3\text{TT}$. The response of devices based on **P3** was limited (not shown), likely because of the low molecular weight of the polymer and thus the material was not studied further. The polymers **P1**, **P2** and **P8** exhibited a negligible contact resistance between the active-layer film and the source/drain Au electrodes. Moreover, OECTs based on **P1**, **P2** and **P8** could operate in the saturation regime with a uniform I_{DS} at a $V_{\text{DS}} < -0.5 \text{ V}$, and hence devices based on these three polymers were chosen for an in-depth analysis.

Devices based on **P2** feature the highest dimension-normalized drain current I_{DS}^* and dimension-normalized transconductance g_{m}^* of 32 A cm^{-1} and 140 S cm^{-1} , followed by **P1** and **P8** with $I_{\text{DS}}^* = 12.5$ and 1.3 A cm^{-1} , and $g_{\text{m}}^* = 50.8$ and 10.3 S cm^{-1} , respectively. For devices based on polymers **P1** and **P2** we observed a similar threshold voltage V_{th} of -0.38 V and -0.35 V respectively, while devices based on **P8** had a lower V_{th} of -0.53 V (see Table 2). The $[\mu C^*]$ values (see Fig. 5c) were extracted according to:

$$\partial g_{\text{m}} / \partial V_{\text{GS}} = [\mu C^*] \cdot (wd/L) \quad (2)$$

where w and L are the width and length of the device channel and d is the active-layer thickness. **P8** reached a relatively low



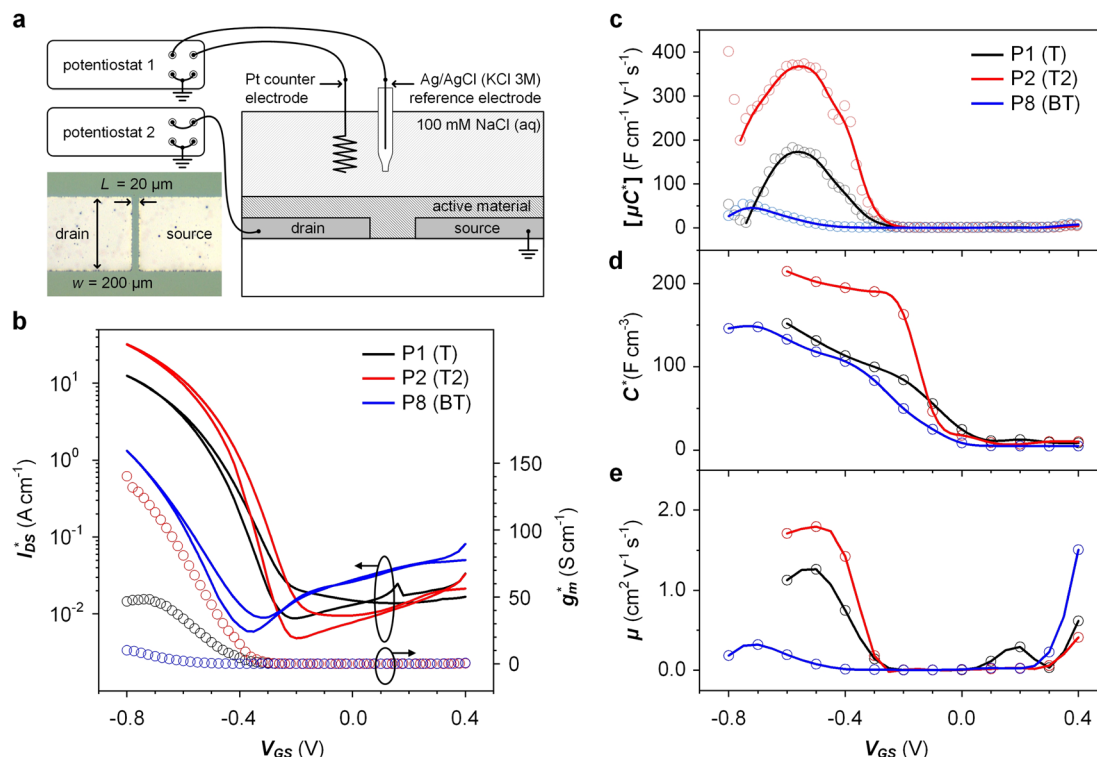


Fig. 5 Ionic/electronic properties of conjugated polymers. (a) Schematics of OECT device characterizations. (b) Transfer curves and corresponding normalized transconductance, g_m^* , as a function of gate potential, V_{GS} . Drain current, I_{DS} , and g_m were normalized by the channel dimensions (*i.e.*, $I_{DS}^* = I_{DS}/(w \times d/L)$ and $g_m^* = g_m/(w \times d/L)$). The characterization was conducted with a backward scan of V_{GS} from -0.8 to $+0.4$ V at a constant V_{DS} of -0.6 V. (c–e) Plots of electrical/electrochemical properties as a function of gate potential; (c) product of carrier mobility and volumetric capacitance $[\mu C^*]$ obtained from transfer curves. (d) Volumetric capacitance C^* from EIS. (e) Carrier mobility μ calculated by dividing $[\mu C^*]$ by C^* . Trend lines (solid line) estimated using spline interpolation of measured values (open symbols).

Table 2 CV and OECT performance. Oxidation onset potential E_{ox,H_2O} measured against Ag/AgCl in 0.1 M NaCl in H_2O from -0.4 to 0.6 V and $E_{ox,AcN}$ measured against Fc/Fc^+ in 0.1 M NBu_4PF_6 in AcN from -0.8 to 0.8 V; threshold voltage V_{th} obtained from OECT transfer curves; maximum value of the product of hole mobility and volumetric capacitance, $[\mu C^*]_{max}$, obtained from OECT transfer curves; maximum volumetric capacitance C^*_{max} determined through EIS; maximum hole mobility μ_{max} obtained by dividing $[\mu C^*]$ by C^* . Values within brackets denote the corresponding gate potential for each value; the mean and min–max error of the values extracted from two devices are given

Polymer	E_{ox,H_2O} (eV)	$E_{ox,AcN}$ (eV)	V_{th} (V)	$[\mu C^*]_{max}$ ($F \text{ cm}^{-1} \text{ V}^{-1} \text{ s}^{-1}$)	C^*_{max} ($F \text{ cm}^{-3}$)	μ_{max} ($\text{cm}^2 \text{ V}^{-1} \text{ s}^{-1}$)
P1 (T)	4.35	4.69	-0.38 ± 0.02	168 ± 17 (-0.55 V)	$>152 \pm 17$ (-0.6 V)	1.3 ± 0.2 (-0.5 V)
P2 (T2)	4.52	4.77	-0.35 ± 0.01	368 ± 9 (-0.55 V)	$>215 \pm 24$ (-0.6 V)	1.8 ± 0.2 (-0.5 V)
P8 (BT)	4.48	4.77	-0.53 ± 0.01	50 ± 6 (-0.75 V)	148 ± 16 (-0.7 V)	0.3 ± 0.1 (-0.7 V)

$[\mu C^*]_{max} = 53 \text{ F cm}^{-1} \text{ V}^{-1} \text{ s}^{-1}$ while for **P1** and **P2** we obtained high values of 182 and $370 \text{ F cm}^{-1} \text{ V}^{-1} \text{ s}^{-1}$, respectively (see Table 2).

Electrochemical impedance spectroscopy (EIS, see Fig. S53†) was used to determine the volumetric capacitance C^* (see Fig. 5d). The C^* values gradually increased with decreasing V_{GS} ($=$ offset potential E vs. Ag/AgCl) up to 152, 215 and 148 F cm^{-3} for **P1** and **P2** (at $V_{GS} = -0.6$ V) and **P8** (at $V_{GS} = -0.7$ V), respectively (see Table 2). **P1**, **P2**, and **P8** polymers exhibited comparable onset potential values for C^* at $V_{GS} = -0.1$ to 0 V, attributed to their similar E_{ox} values (see Table 2). Also, it is notable that the electron-withdrawing character of BT did not significantly influence the onset and maximum value of the electrochemical capacitance. We divided the $[\mu C^*]$ values

obtained from OECT characterization by C^* from EIS to obtain μ values for **P1**, **P2** and **P8**. The polymers **P1** and **P2** feature a high $\mu_{max} = 1.3$ and $1.8 \text{ cm}^2 \text{ V}^{-1} \text{ s}^{-1}$ (see Table 2). Thin films of **P1** and **P2** comprise ordered domains with a face-on and edge-on texture, respectively (see Fig. 4b), with the latter being beneficial for in-plane charge transport, which may explain the somewhat higher μ_{max} value for **P2**. However, it can be expected that both the texture and degree of order are affected by electrochemical oxidation, as recently reported for other polythiophenes and thieno[3,2-*b*]thiophene–thiophene copolymers with oligoether side chains.^{68,69}

Besides the V_{th} , the onset and peak potentials for $[\mu C^*]$ and μ of **P8** are also shifted to more negative values compared with **P1** and **P2**. The higher magnitude of V_{th} of **P8** based OECTs is

tentatively assigned to a more localized highest-occupied molecular orbital (HOMO) on the g_3 TT unit in case of **P8** (see inset Table S8†), which may increase the energy barrier for charge conduction along the polymer backbone, and thus a higher oxidation level is required for hopping of charges to occur in case of **P8** compared to **P1** and **P2**. Accordingly, **P8** featured a lower $\mu_{\max} = 0.3 \text{ cm}^2 \text{ V}^{-1} \text{ s}^{-1}$ despite having similar electrochemical properties as **P1** and **P2** (see Table 2). An alternative explanation of the lower μ_{\max} is the lower order of **P8** compared to **P1** and **P2** as per the UV-vis absorption spectra and GIWAXS diffractograms (see Fig. S46 and S47†). Comparison of the μ_{\max} and C_{\max}^* values obtained for **P1**, **P2** and **P8** with those reported for other OMIECs, including other polymers with oligoether side chains as well as PEDOT:PSS, reveals that the here synthesized materials feature an electrochemical response that is comparable to state-of-the-art materials (see Fig. 1).

Under a pulsed gate potential, **P2**-based OECTs showed a promising degree of operational stability up to 200 cycles (see Fig. S54†). The on-current values at $V_{\text{GS}} = -0.6 \text{ V}$ decreased by only 6% from that of the initial cycle ($I_{\text{on}} = 130 \text{ }\mu\text{A}$), while the off-current value at $V_{\text{GS}} = +0.4 \text{ V}$ gradually increased from 40 nA to 600 nA, which we assign to the gradual reduction of the polymer film by oxygen.⁷⁰ Even under excessive electrochemical stress during the cyclic measurement (*i.e.*, $V_{\text{GS}} = -0.6$ and $+0.4 \text{ V}$ with $V_{\text{DS}} = -0.6 \text{ V}$ for on- and off-state), **P2** shows a comparable operational stability as the state-of-the-art polymer p(g2T-TT),⁴¹ which was characterized with a smaller potential window (V_{GS} was cycled between -0.4 and $+0.0 \text{ V}$ with $V_{\text{DS}} = -0.4 \text{ V}$).

Conclusions

A variety of potential OMIEC materials was prepared by direct arylation polymerization (DAP) of a thieno[3,2-*b*]thiophene monomer with oligoether side chains (g_3 TT) with a variety of electron-rich, electron-deficient and neutral comonomers. In case of polymers that combined the monomer g_3 TT with the small comonomers thiophene, bithiophene or benzothiadiazole, the materials were active as p-type OMIECs in OECTs operating with an aqueous electrolyte. In particular the copolymer p(g_3 TT-T2) (**P2**) gave rise to a state-of-the-art OECT performance with a $[\mu C^*]_{\max}$ value of $370 \text{ F cm}^{-1} \text{ V}^{-1} \text{ s}^{-1}$, facilitated by a high $C_{\max}^* = 215 \text{ F cm}^{-3}$ and $\mu_{\max} = 1.8 \text{ cm}^2 \text{ V}^{-1} \text{ s}^{-1}$. All synthesized polymers feature a lower synthetic complexity index (SCI) compared to many other polymers made through other polycondensation methods, which considerably enhances the scalability of conjugated polymers and is an important step toward the development of sustainable organic electronics.¹²

Data availability

Data are available from the authors upon reasonable request.

Author contributions

JK conceived the study and wrote the manuscript together with CM, and carried out the synthesis, single crystal X-ray

diffraction, polymer characterization, UV-vis spectroscopy, cyclic voltammetry, and DFT calculations. YK fabricated and characterized OECT devices and carried out EIS. JA carried out GIWAXS measurements and processed data together with YK; JM supervised the GIWAXS analysis. RK and CM supervised the study.

Conflicts of interest

The authors declare no conflict of interest.

Acknowledgements

We acknowledge funding from the European Union's Horizon 2020 research and innovation programme through the Marie Skłodowska-Curie grant agreement no. 955837 (HORATES) and the Knut and Alice Wallenberg Foundation through a Wallenberg Scholar grant. J. M. thanks MICINN/FEDER for grant Ref. PID2021-126243NB-I00. We thank Lars Öhrström for providing access to single X-ray crystallography, Ergang Wang for providing several commercially available monomers, Diego Ropero Hinojosa and Michael Sommer for providing access to high temperature NMR, as well as Rukiya Matsidik and Michael Sommer for performing MALDI-ToF measurements. DFT calculations were enabled by resources provided by Chalmers e-Commons. The project was in part performed at the Chalmers Materials Analysis Laboratory (CMAL).

References

- 1 A. Giovannitti, C. B. Nielsen, D.-T. Sbircea, S. Inal, M. Donahue, M. R. Niazi, D. A. Hanifi, A. Amassian, G. G. Malliaras, J. Rivnay and I. McCulloch, *Nat. Commun.*, 2016, **7**, 13066.
- 2 C. B. Nielsen, A. Giovannitti, D.-T. Sbircea, E. Bandiello, M. R. Niazi, D. A. Hanifi, M. Sessolo, A. Amassian, G. G. Malliaras, J. Rivnay and I. McCulloch, *J. Am. Chem. Soc.*, 2016, **138**, 10252–10259.
- 3 S. T. M. Tan, A. Giovannitti, A. Marks, M. Moser, T. J. Quill, I. McCulloch, A. Salleo and G. E. Bonacchini, *Adv. Mater.*, 2022, **34**, 2202994.
- 4 Y. He, N. A. Kukhta, A. Marks and C. K. Luscombe, *J. Mater. Chem. C*, 2022, **10**, 2314–2332.
- 5 J. Brebels, J. V. Manca, L. Lutsen, D. Vanderzande and W. Maes, *J. Mater. Chem. A*, 2017, **5**, 24037–24050.
- 6 D. Kiefer, A. Giovannitti, H. Sun, T. Biskup, A. Hofmann, M. Koopmans, C. Cendra, S. Weber, L. J. Anton Koster, E. Olsson, J. Rivnay, S. Fabiano, I. McCulloch and C. Müller, *ACS Energy Lett.*, 2018, **3**, 278–285.
- 7 J. Liu, G. Ye, H. G. O. Potgieser, M. Koopmans, S. Sami, M. I. Nugraha, D. R. Villalva, H. Sun, J. Dong, X. Yang, X. Qiu, C. Yao, G. Portale, S. Fabiano, T. D. Anthopoulos, D. Baran, R. W. A. Havenith, R. C. Chiechi and L. J. A. Koster, *Adv. Mater.*, 2021, **33**, 2006694.
- 8 D. Moia, A. Giovannitti, A. A. Szumska, I. P. Maria, E. Rezasoltani, M. Sachs, M. Schnurr, P. R. F. Barnes,



- 9 I. McCulloch and J. Nelson, *Energy Environ. Sci.*, 2019, **12**, 1349–1357.
- 9 A. V. Volkov, H. Sun, R. Kroon, T.-P. Ruoko, C. Che, J. Edberg, C. Müller, S. Fabiano and X. Crispin, *ACS Appl. Energy Mater.*, 2019, **2**, 5350–5355.
- 10 H. Sun, M. Vagin, S. Wang, X. Crispin, R. Forchheimer, M. Berggren and S. Fabiano, *Adv. Mater.*, 2018, **30**, 1704916.
- 11 M. Massetti, S. Zhang, P. C. Harikesh, B. Bartscher, C. Diacci, D. T. Simon, X. Liu, M. Fahlman, D. Tu, M. Berggren and S. Fabiano, *npj Flexible Electron.*, 2023, **7**, 11.
- 12 I. McCulloch, M. Chabinyc, C. Brabec, C. B. Nielsen and S. E. Watkins, *Nat. Mater.*, 2023, **22**, 1304–1310.
- 13 B. D. Paulsen, K. Tybrandt, E. Stavrinidou and J. Rivnay, *Nat. Mater.*, 2020, **19**, 13–26.
- 14 N. A. Kukhta, A. Marks and C. K. Luscombe, *Chem. Rev.*, 2022, **122**, 4325–4355.
- 15 S. Inal, G. G. Malliaras and J. Rivnay, *Nat. Commun.*, 2017, **8**, 1767.
- 16 S. Griggs, A. Marks, D. Meli, G. Rebetez, O. Bardagot, B. D. Paulsen, H. Chen, K. Weaver, M. I. Nugraha, E. A. Schafer, J. Tropp, C. M. Aitchison, T. D. Anthopoulos, N. Banerji, J. Rivnay and I. McCulloch, *Nat. Commun.*, 2022, **13**, 7964.
- 17 S.-M. Kim, C.-H. Kim, Y. Kim, N. Kim, W.-J. Lee, E.-H. Lee, D. Kim, S. Park, K. Lee, J. Rivnay and M.-H. Yoon, *Nat. Commun.*, 2018, **9**, 3858.
- 18 R. K. Hallani, B. D. Paulsen, A. J. Petty II, R. Sheelamantula, M. Moser, K. J. Thorley, W. Sohn, R. B. Rashid, A. Savva, S. Moro, J. P. Parker, O. Drury, M. Alsufyani, M. Neophytou, J. Kosco, S. Inal, G. Costantini, J. Rivnay and I. McCulloch, *J. Am. Chem. Soc.*, 2021, **143**, 11007–11018.
- 19 R. Po, G. Bianchi, C. Carbonera and A. Pellegrino, *Macromolecules*, 2015, **48**, 453–461.
- 20 M. Sévignon, J. Papillon, E. Schulz and M. Lemaire, *Tetrahedron Lett.*, 1999, **40**, 5873–5876.
- 21 Q. Wang, R. Takita, Y. Kikuzaki and F. Ozawa, *J. Am. Chem. Soc.*, 2010, **132**, 11420–11421.
- 22 P.-O. Morin, T. Bura, B. Sun, S. I. Gorelsky, Y. Li and M. Leclerc, *ACS Macro Lett.*, 2015, **4**, 21–24.
- 23 A. L. Mayhugh, P. Yadav and C. K. Luscombe, *J. Am. Chem. Soc.*, 2022, **144**, 6123–6135.
- 24 A. E. Rudenko and B. C. Thompson, *J. Polym. Sci., Part A: Polym. Chem.*, 2015, **53**, 135–147.
- 25 Z. Bao, W. K. Chan and L. Yu, *J. Am. Chem. Soc.*, 1995, **117**, 12426–12435.
- 26 K. H. Hendriks, W. Li, G. H. L. Heintges, G. W. P. van Pruissen, M. M. Wienk and R. A. J. Janssen, *J. Am. Chem. Soc.*, 2014, **136**, 11128–11133.
- 27 T. J. Aldrich, A. S. Dudnik, N. D. Eastham, E. F. Manley, L. X. Chen, R. P. H. Chang, F. S. Melkonyan, A. Facchetti and T. J. Marks, *Macromolecules*, 2018, **51**, 9140–9155.
- 28 R. Matsidik, H. Komber, A. Luzio, M. Caironi and M. Sommer, *J. Am. Chem. Soc.*, 2015, **137**, 6705–6711.
- 29 A. S. Dudnik, T. J. Aldrich, N. D. Eastham, R. P. H. Chang, A. Facchetti and T. J. Marks, *J. Am. Chem. Soc.*, 2016, **138**, 15699–15709.
- 30 K. Okamoto, J. B. Housekeeper, F. E. Michael and C. K. Luscombe, *Polym. Chem.*, 2013, **4**, 3499–3506.
- 31 W. Elsayy, M. Son, J. Jang, M. J. Kim, Y. Ji, T.-W. Kim, H. C. Ko, A. Elbarbary, M.-H. Ham and J.-S. Lee, *ACS Macro Lett.*, 2015, **4**, 322–326.
- 32 F. Livi, N. S. Gobalasingham, E. Bundgaard and B. C. Thompson, *J. Polym. Sci., Part A: Polym. Chem.*, 2015, **53**, 2598–2605.
- 33 K. Yamazaki, J. Kuwabara and T. Kanbara, *Macromol. Rapid Commun.*, 2013, **34**, 69–73.
- 34 J. F. Ponder Jr., S. A. Gregory, A. Atassi, A. A. Advincula, J. M. Rinehart, G. Freychet, G. M. Su, S. K. Yee and J. R. Reynolds, *Angew. Chem., Int. Ed.*, 2023, **62**, e202211600.
- 35 B. Ding, G. Kim, Y. Kim, F. D. Eisner, E. Gutiérrez-Fernández, J. Martín, M.-H. Yoon and M. Heeney, *Angew. Chem., Int. Ed.*, 2021, **60**, 19679–19684.
- 36 B. Ding, I.-Y. Jo, H. Yu, J. H. Kim, A. V. Marsh, E. Gutiérrez-Fernández, N. Ramos, C. L. Rapley, M. Rimmle, Q. He, J. Martín, N. Gasparini, J. Nelson, M.-H. Yoon and M. Heeney, *Chem. Mater.*, 2023, **35**, 3290–3299.
- 37 B. Ding, V. Le, H. Yu, G. Wu, A. V. Marsh, E. Gutiérrez-Fernández, N. Ramos, M. Rimmle, J. Martín, J. Nelson, A. F. Paterson and M. Heeney, *Adv. Electron. Mater.*, 2024, 2300580.
- 38 J. Tropp, D. Meli, R. Wu, B. Xu, S. B. Hunt, J. D. Azoulay, B. D. Paulsen and J. Rivnay, *ACS Mater. Lett.*, 2023, **5**, 1367–1375.
- 39 L. Q. Flagg, C. G. Bischak, J. W. Onorato, R. B. Rashid, C. K. Luscombe and D. S. Ginger, *J. Am. Chem. Soc.*, 2019, **141**, 4345–4354.
- 40 A. Giovannitti, C. B. Nielsen, J. Rivnay, M. Kirkus, D. J. Harkin, A. J. P. White, H. Sirringhaus, G. G. Malliaras and I. McCulloch, *Adv. Funct. Mater.*, 2016, **26**, 514–523.
- 41 A. Giovannitti, D.-T. Sbircea, S. Inal, C. B. Nielsen, E. Bandiello, D. A. Hanifi, M. Sessolo, G. G. Malliaras, I. McCulloch and J. Rivnay, *Proc. Natl. Acad. Sci. U.S.A.*, 2016, **113**, 12017–12022.
- 42 R. Halaksa, J. H. Kim, K. J. Thorley, P. A. Gilhooly-Finn, H. Ahn, A. Savva, M.-H. Yoon and C. B. Nielsen, *Angew. Chem., Int. Ed.*, 2023, **62**, e202304390.
- 43 D. G. Harman, R. Gorkin, L. Stevens, B. Thompson, K. Wagner, B. Weng, J. H. Y. Chung, M. in het Panhuis and G. G. Wallace, *Acta Biomater.*, 2015, **14**, 33–42.
- 44 A. I. Hofmann, W. T. T. Smaal, M. Mumtaz, D. Katsigiannopoulos, C. Brochon, F. Schütze, O. R. Hild, E. Cloutet and G. Hadzioannou, *Angew. Chem., Int. Ed.*, 2015, **54**, 8506–8510.
- 45 S. Inal, J. Rivnay, A. I. Hofmann, I. Uguz, M. Mumtaz, D. Katsigiannopoulos, C. Brochon, E. Cloutet, G. Hadzioannou and G. G. Malliaras, *J. Polym. Sci., Part B: Polym. Phys.*, 2016, **54**, 147–151.
- 46 R. Kroon, D. Kiefer, D. Stegerer, L. Yu, M. Sommer and C. Müller, *Adv. Mater.*, 2017, **29**, 1700930.
- 47 L. Lindell, A. Burquel, F. L. E. Jakobsson, V. Lemaire, M. Berggren, R. Lazzaroni, J. Cornil, W. R. Salaneck and X. Crispin, *Chem. Mater.*, 2006, **18**, 4246–4252.



- 48 X. Luo, H. Shen, K. Perera, D. T. Tran, B. W. Boudouris and J. Mei, *ACS Macro Lett.*, 2021, **10**, 1061–1067.
- 49 I. McCulloch, M. Heeney, C. Bailey, K. Genevicius, I. MacDonald, M. Shkunov, D. Sparrowe, S. Tierney, R. Wagner, W. Zhang, M. L. Chabinye, R. J. Kline, M. D. McGehee and M. F. Toney, *Nat. Mater.*, 2006, **5**, 328–333.
- 50 R. Meziane, J.-P. Bonnet, M. Courty, K. Djellab and M. Armand, *Electrochim. Acta*, 2011, **57**, 14–19.
- 51 M. Moser, T. C. Hidalgo, J. Surgailis, J. Gladisch, S. Ghosh, R. Sheelamanthula, Q. Thiburce, A. Giovannitti, A. Salleo, N. Gasparini, A. Wadsworth, I. Zozoulenko, M. Berggren, E. Stavrinidou, S. Inal and I. McCulloch, *Adv. Mater.*, 2020, **32**, 2002748.
- 52 J. W. Onorato, Z. Wang, Y. Sun, C. Nowak, L. Q. Flagg, R. Li, B. X. Dong, L. J. Richter, F. A. Escobedo, P. F. Nealey, S. N. Patel and C. K. Luscombe, *J. Mater. Chem. A*, 2021, **9**, 21410–21423.
- 53 L. Porcarelli, A. S. Shaplov, M. Salsamendi, J. R. Nair, Y. S. Vygodskii, D. Mecerreyes and C. Gerbaldi, *ACS Appl. Mater. Interfaces*, 2016, **8**, 10350–10359.
- 54 J. Rivnay, S. Inal, B. A. Collins, M. Sessolo, E. Stavrinidou, X. Strakosas, C. Tassone, D. M. DeLongchamp and G. G. Malliaras, *Nat. Commun.*, 2016, **7**, 11287.
- 55 A. S. Shaplov, P. S. Vlasov, M. Armand, E. I. Lozinskaya, D. O. Ponkratov, I. A. Malyshkina, F. Vidal, O. V. Okatova, G. M. Pavlov, C. Wandrey, I. A. Godovikov and Y. S. Vygodskii, *Polym. Chem.*, 2011, **2**, 2609–2618.
- 56 C. K. Song, B. J. Eckstein, T. L. D. Tam, L. Trahey and T. J. Marks, *ACS Appl. Mater. Interfaces*, 2014, **6**, 19347–19354.
- 57 Q. Cai and W. Zhou, *Chin. J. Chem.*, 2020, **38**, 879–893.
- 58 R. Lv, Y. Wang, C. Zhou, L. Li and R. Wang, *ChemCatChem*, 2013, **5**, 2978–2982.
- 59 D. S. Dissanayake, E. Sheina, M. C. Biewer, R. D. McCullough and M. C. Stefan, *J. Polym. Sci., Part A: Polym. Chem.*, 2017, **55**, 79–82.
- 60 J. W. Wackerly and J. F. Dunne, *J. Chem. Educ.*, 2017, **94**, 1790–1793.
- 61 N. Yaghoobi Nia, M. Bonomo, M. Zendejdel, E. Lamanna, M. M. H. Desoky, B. Paci, F. Zurlo, A. Generosi, C. Barolo, G. Viscardi, P. Quagliotto and A. Di Carlo, *ACS Sustain. Chem. Eng.*, 2021, **9**, 5061–5073.
- 62 S. Broll, F. Nübling, A. Luzio, D. Lentzas, H. Komber, M. Caironi and M. Sommer, *Macromolecules*, 2015, **48**, 7481–7488.
- 63 T. Bura, S. Beaupré, M.-A. Légaré, J. Quinn, E. Rochette, J. T. Blaskovits, F.-G. Fontaine, A. Pron, Y. Li and M. Leclerc, *Chem. Sci.*, 2017, **8**, 3913–3925.
- 64 M. Moser, L. R. Savagian, A. Savva, M. Matta, J. F. Ponder Jr, T. C. Hidalgo, D. Ohayon, R. Hallani, M. Reisjalali, A. Troisi, A. Wadsworth, J. R. Reynolds, S. Inal and I. McCulloch, *Chem. Mater.*, 2020, **32**, 6618–6628.
- 65 L. Biniek, N. Leclerc, T. Heiser, R. Bechara and M. Brinkmann, *Macromolecules*, 2013, **46**, 4014–4023.
- 66 J. E. Cochran, M. J. N. Junk, A. M. Glaudell, P. L. Miller, J. S. Cowart, M. F. Toney, C. J. Hawker, B. F. Chmelka and M. L. Chabinye, *Macromolecules*, 2014, **47**, 6836–6846.
- 67 N. Takeda, S. Asaoka and J. R. Miller, *J. Am. Chem. Soc.*, 2006, **128**, 16073–16082.
- 68 N. Siemons, D. Pearce, C. Cendra, H. Yu, S. M. Tuladhar, R. K. Hallani, R. Sheelamanthula, G. S. LeCroy, L. Siemons, A. J. P. White, I. McCulloch, A. Salleo, J. M. Frost, A. Giovannitti and J. Nelson, *Adv. Mater.*, 2022, **34**, 2204258.
- 69 R. Wu, M. Matta, B. D. Paulsen and J. Rivnay, *Chem. Rev.*, 2022, **122**, 4493–4551.
- 70 S. Zhang, P. Ding, T.-P. Ruoko, R. Wu, M.-A. Stoeckel, M. Massetti, T. Liu, M. Vagin, D. Meli, R. Kroon, J. Rivnay and S. Fabiano, *Adv. Funct. Mater.*, 2023, **33**, 2302249.

